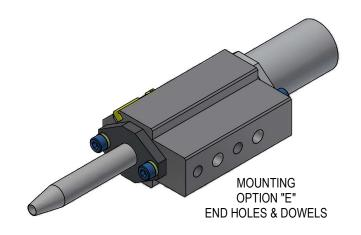
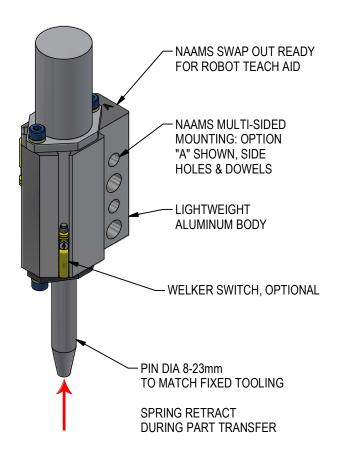


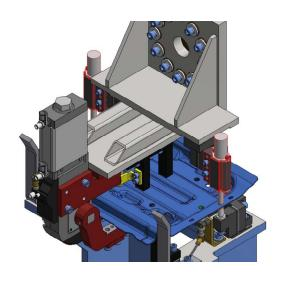
RTP ROBOT TRANSFER PIN

- 8 23mm PIN DIAMETERS
- ROUND PIN ONLY, NO ANTI-ROTATE
- 50mm STROKE, SPRING LOADED

CONCAVE PIN TIP MEETS THE FIXTURE'S LOCATING PIN AND MAINTAINS SPRING FORCE CONTACT, WHILE PART IS TRANSFERRED.
PIN-TO-PIN TRANSFER ALLOWS USE OF THE SAME HOLES IN PARTS WITHOUT USING NON TOLERANCE HOLES.





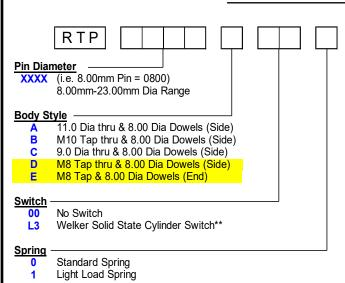


APPLICATIONS:

ROBOT TEACH AID END OF ARM TOOLING PASS TABLE LOAD TABLE MATERIAL HANDLING PASS-OFF APPLICATION

RELEASED 10/25/23

ORDERING INFORMATION



Standard option - all other options may affect price and delivery

GOOD APPLICATIONS:

- ROBOT TEACH AID
- END OF ARM TOOLING
- PASS TABLE
- LOAD TABLE
- MATERIAL HANDLING
- PASS-OFF APPLICATION

BAD APPLICATIONS:

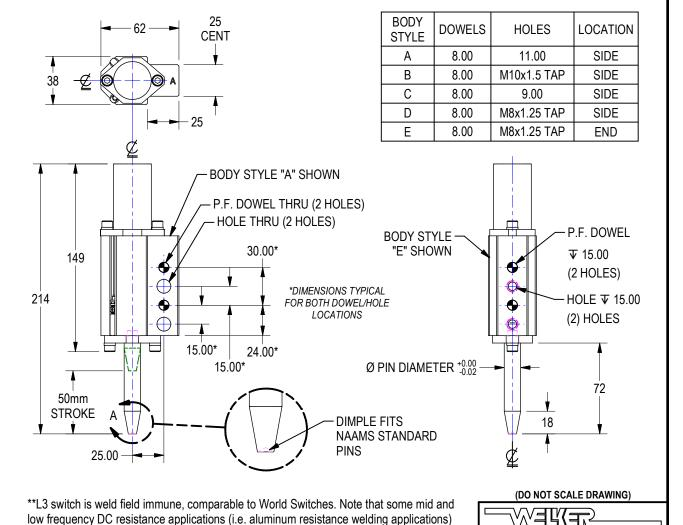
- NO-HOLE
- PARTS NOT CLAMPED
- PICK MISALIGNED
- PIN LINE-UP NOT THE SAME ANGLE

ENGINEERED PRODUCTS

800-229-0890 www.welkerproducts.com

SPRING PRESSURE				
SPRING:	STANDARD	LIGHT LOAD		
PIN EXTEND	5.0 LBS	3.0 LBS		
PIN RETURNED	25.0 LBS	16.0 LBS		
MAX COMPRESSION	50.0mm	50.0mm		

GENERAL DIMENSIONS



SHEET 2

may cause a fault. In these applications, it is recommended that the sensor be

ignored/bypassed during the welding cycle.

REPLACEMENT PARTS

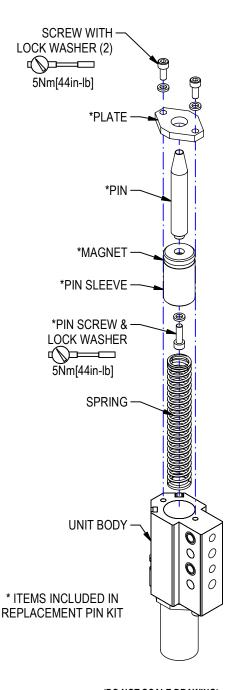
QTY	STOCK*	DESCRIPTION	PART NUMBER
1		STANDARD SPRING	S-1174
1		LIGHT LOAD SPRING	12064
1	1	SWITCH	SWITCH L3
1	REPLACEMENT PIN KIT *SEE EXPLODED VIEW	RTP-PIN-DIA-KIT	
	FOR INCLUDED ITEMS		

^{*}RECOMMENDED SPARE PARTS TO KEEP IN STOCK

TO REPLACE PIN AND/OR SPRING:

NOTE: COMPRESSION SPRING IS UNDER LIGHT PRESSURE

- 1. DISCONNECT AIR LINES TO UNIT.
- 2. REMOVE M5 SCREWS & LOCK WASHERS SECURING PLATE TO UNIT BODY.
- 3. REMOVE PLATE.
- 4. REMOVE PIN SLEEVE ASSEMBLY AND SPRING.
- 5. REMOVE PIN SCREW & LOCK WASHER SECURING PIN TO SLEEVE.
- INSTALL NEW PIN TO PIN SLEEVE, SECURING WITH PIN SCREW & LOCK WASHER. APPLY REMOVABLE THREAD ADHESIVE TO SCREW.
- 7. APPLY MAGNALUBE-G OR EQUIVALENT TO PIN SLEEVE INSIDE & OUT, SPRING, AND UNIT BODY BORE.
- 8. INSTALL SPRING TO PIN SLEEVE.
- 9. REASSEMBLE UNIT. APPLY REMOVABLE THREAD ADHESIVE TO SCREWS. TORQUE TO VALUES SHOWN.



(DO NOT SCALE DRAWING)

ENGINEERED PRODUCTS
800-229-0890 www.welkerproducts.com